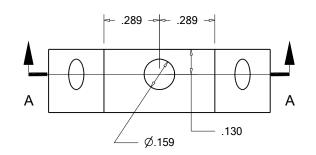
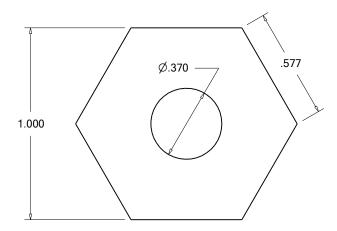
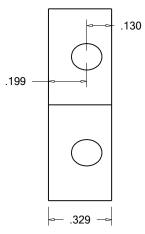


Section A-A







Designed for the Sherline 3 Jaw chuck. Make 3 each for a complete set. All .159 holes tapped 10-32. Only one setscrew is required. Set screws are not centered in order to fit the small sherline jaws. 6 corners allow for 6 different holding diameters.

AuxLatheJaws_Sher3
Sherline 3" Aux Jaw
Nov 10 2024jr